MERRITT "OAKRIDGE"

16887 CHAMPION ROAD NEVADA CITY, CA 95959

> Plans shall reflect the scope of work of the project. Any changes or deviations must be submitted and reviewed by the Building Department prior to inspection

SUBJECT TO FIELD INSPECTION

36' x 48' BARN WITH LIVING QUARTERS ABOVE OCCUPANCY TYPE: R-3 TYPE OF CONSTRUCTION: V-B

PROJECT DESCRIPTION

SUBMIT BOR LTR ROGARDING TO & FLATE PLOTAR

SCOTT MERRITT

CONTRACTOR

REGISTERED DESIGN PROFESSIONAL ECLIPSE ENGINEERING, INC 421 W. RIVERSIDE AVE., SUITE 421 SPOKANE, WA 99201 CONTACT: SCOTT RATTERMAN 509.921.7731 EXT. 222

PROJECT DIRECTORY

Defuned on smither FM PGO REIN LOREDM ONT SCANS

CONTACT EACH MUNICIPAL, GOVERNMENTAL, OR PRIVATE UTILITY COMPANIES TO DETERMINE THE

OTHER WORK MAY BE PERFORMED UNDER A SEPARATE CONTRACT AT THE CLIENT'S PROPERTY.

ALL WOOD IN CONTACT WITH CONCRETE, MASONRY, OR EXPOSED TO MEATHER SHALL BE

ALL FASTENERS IN CONTACT WITH PRESERVATIVE TREATED WOOD SHALL BE HOT DIPPED

REFER TO STRUCTURAL DRAWINGS FOR STRUCTURAL REQUIREMENTS; SIZE, SPACING AND

CONTACT DESIGNER OR ENGINEER OF RECORD TO CONFIRM DIMENSIONS IF NOT LISTED.

COORDINATE WITH ALL OTHER CONTRACTED TRADES SO AS TO NOT INTERFERE WITH THEIR WORK.

STRICTLY FOLLOW ALL MANUFACTURER'S INSTALLATION INSTRUCTIONS WHEN USING OR INSTALLING

ALL DOOR AND WINDOW DIMENSIONS ARE APPROXIMATE, VERIFY MANUFIACTURER SPECIFICATIONS

USE 5/8" TYPE 'X' GYPSUM WALL BOARD THROUGHOUT. PROVIDE WATER RESISTANT GYPSUM WALL

BOARD IN RESTROOMS WITH SHOWERS. PROVIDE FRAMING AT 16" O.C. MAX AT CEILINGS WHERE

ALL MATERIAL USE SHALL COMPLY WITH CRC SECTION R337 REQUIREMENTS FOR EXPOSURE TO

SCHEDULE AND COORDINATE ALL SHUT DOWNS OF EXISTING UTILITIES WITH THE OWNER IN ADVANCE

LOCATION OF ALL UNDERGROUND UTILITIES PRIOR TO ANY EXCAVATION.

PROVIDE ALL REQUIRED EROSION CONTROL MEASURES PRIOR TO ANY EXCAVATION.

A MINIMUM OF SEVEN (7) DAYS PRIOR TO SHUT DOWN.

A CHEMICAL TOILET IS REQUIRED ON-SITE DURING CONSTRUCT

PRESERVATIVE TREATED OR A SPECIES RESISTANT TO DECAY.

WATER RESISTANT GYPSUM WALL BOARD IS INSTALLED.

FIRE BLOCKING SHALL BE PROVIDED IN STUD CAVITIES OVER 10' IN HEIGHT

GENERAL NOTES

LOCATION OF ALL STRUCTURAL MEMBERS.

LEVEL OR SPOT ELEVATION DETAIL CALLOUT

1 DETAIL NUMBER 5-105 SHEET WHERE DETAIL IS DRAWN

ELEVATION SECTION & DETAIL CALLOUT 1 DETAIL NUMBER A-301 SHEET NUMBER

DIRECTION OF VIEW

DOOR TAG MINDOM

EQUIPMENT TAG

SEE EQUIPMENT SCHEDULE ON SHEET A-104 SHEARMALL TAG SHEARWALL TYPE, SEE SCHEDULE

ON 5-001 FOR NAILING AND ANCHOR BOLT SPACING WALL TYPE, SEE WALL DETAILS

ON SHEET A-401 PROPERTY LINE

CLOUD AROUND REVISION

MATERIAL LEGEND

SHEET INDEX

A-001 TITLE SHEET & GENERAL NOTES A-002 3D VIENS A-003 3D INTERIOR VIEWS A-004 3D FRAMING VIEWS A-101 FIRST FLOOR A-102 SECOND FLOOR A-103 ROOF PLAN A-104 SCHEDULES A-201 ELEVATIONS A-202 ELEVATIONS A-301 SECTIONS

A-501 INTERIOR STAIRS

FOUNDATION PLAN SECOND FLOOR FRAMING PLAN LOWER ROOF FRAMING PLAN

5-103 5-104 UPPER ROOF FRAMING PLAN 5-105 FIRST FLOOR SHEARWALL PLAN 5-106 SECOND FLOOR SHEARWALL PLAN 5-107 DETAILS 5-108 DETAILS

Drawn By

5/10/2019 10:56:37

Drawing Index

2 10.23.2018 Revision 2

Date Description

11251 SE 232nd AVE

DAMASCUS, OR 97089

"OAKRIDGE"

ABBREVIATIONS

FIRST FLOOR

ADJACENT

ALTERNATE ALUMINUM

ABOVE

ASPHALT

BLOCK

BOARD

BUILDING

CABINET

CEILING

CARPET (ED)

CENTERLINE

CLEANOUT

CONCRETE

CUBIC FOOT

CUBIC YARD

DEMOLISH

DIAMETER

DOWNSPOUT

DISHWASHER

ELECTRIC (AL)

DETAIL

DOWN

EQUAL

EQUIPMENT

EDGE NAIL

EXISTING

CONTROL JOINT

CONCRETE MASONRY UNIT

CONTINUOUS OR CONTINUE

CERAMIC TILE

BLOCKING

AGGREGATE

ANCHOR BOLT

ARCHITECT (-URAL)

AIR CONDITIONING

ABOVE FINISHED FLOOR

FE

FTG

GALV

GNB

HND

HVAC

LAM.

MAT.

MAX.

MTL

3/32" = 1'-0"

ADJ

A/C

ABY

ARCH.

BLKG

BD

CAB.

CLG

00

COL

CONC

CMU

CONT

DEMO.

DIA

DM

ELEC

Attachment 6

| 100 | 100 | 100 | 100 | 100 | 100 | 100 | 100 | 100 | 100 | 100 | 100 | 100 | 100 | 100 | 100 | 100 | 100 | 100 | 100 | 100 | 100 | 100 | 100 | 100 | 100 | 100 | 100 | 100 | 100 | 100 | 100 | 100 | 100 | 100 | 100 | 100 | 100 | 100 | 100 | 100 | 100 | 100 | 100 | 100 | 100 | 100 | 100 | 100 | 100 | 100 | 100 | 100 | 100 | 100 | 100 | 100 | 100 | 100 | 100 | 100 | 100 | 100 | 100 | 100 | 100 | 100 | 100 | 100 | 100 | 100 | 100 | 100 | 100 | 100 | 100 | 100 | 100 | 100 | 100 | 100 | 100 | 100 | 100 | 100 | 100 | 100 | 100 | 100 | 100 | 100 | 100 | 100 | 100 | 100 | 100 | 100 | 100 | 100 | 100 | 100 | 100 | 100 | 100 | 100 | 100 | 100 | 100 | 100 | 100 | 100 | 100 | 100 | 100 | 100 | 100 | 100 | 100 | 100 | 100 | 100 | 100 | 100 | 100 | 100 | 100 | 100 | 100 | 100 | 100 | 100 | 100 | 100 | 100 | 100 | 100 | 100 | 100 | 100 | 100 | 100 | 100 | 100 | 100 | 100 | 100 | 100 | 100 | 100 | 100 | 100 | 100 | 100 | 100 | 100 | 100 | 100 | 100 | 100 | 100 | 100 | 100 | 100 | 100 | 100 | 100 | 100 | 100 | 100 | 100 | 100 | 100 | 100 | 100 | 100 | 100 | 100 | 100 | 100 | 100 | 100 | 100 | 100 | 100 | 100 | 100 | 100 | 100 | 100 | 100 | 100 | 100 | 100 | 100 | 100 | 100 | 100 | 100 | 100 | 100 | 100 | 100 | 100 | 100 | 100 | 100 | 100 | 100 | 100 | 100 | 100 | 100 | 100 | 100 | 100 | 100 | 100 | 100 | 100 | 100 | 100 | 100 | 100 | 100 | 100 | 100 | 100 | 100 | 100 | 100 | 100 | 100 | 100 | 100 | 100 | 100 | 100 | 100 | 100 | 100 | 100 | 100 | 100 | 100 | 100 | 100 | 100 | 100 | 100 | 100 | 100 | 100 | 100 | 100 | 100 | 100 | 100 | 100 | 100 | 100 | 100 | 100 | 100 | 100 | 100 | 100 | 100 | 100 | 100 | 100 | 100 | 100 | 100 | 100 | 100 | 100 | 100 | 100 | 100 | 100 | 100 | 100 | 100 | 100 | 100 | 100 | 100 | 100 | 100 | 100 | 100 | 100 | 100 | 100 | 100 | 100 | 100 | 100 | 100 | 100 | 100 | 100 | 100 | 100 | 100 | 100 | 100 | 100 | 100 | 100 | 100 | 100 | 100 | 100 | 100 | 100 | 100 | 100 | 100 | 100 | 100 | 100 | 100 | 100 | 100 | 100 | 100 | 100 | 100 | 100 | 100 | 100 | 100 | 100 | 100 | 100 | 100 | 100 | 100 | 100 | 100

DW .

SECOND FLOOR

NOT IN CONTRACT

OUTSIDE DIAMETER

PROVIDED BY OTHERS

PRESSURE TREATED

PLASTIC LAMINATE

PAPER TOWEL DISPENSER

POUNDS PER SQUARE FOOT

SEALER (CONCRETE SEALER)

POUNDS PER SQUARE INCH

PLATE; PROPERTY LINE

POLYVINYL CHLORIDE

NOT TO SCALE

ON CENITER (S)

PENETRATION

PLYMOOD

QUARRY TILE

REQUIRED

ROOM

RIGHT OF WAY

RUBBER BASE

RUBBER TILE

SHEET VINYL

SOLID CORE

SQUARE FEET

STANDARD

STORM DRAIN SUSPENDED

SPECIFICATION (S)

STAINLESS STEEL

SCHEDIULE

SECTION

SIMILAR

SQUARE

STEEL

REFRIGERATOR

REINFORCE (D), (ING)

3/32" = 1'-0"

NTS

OD

PTD

PLAM

PLYND

PSF

REINF

REQ'D

ROM

RBT

SLR

SECT

SPEC.

STD

FIBER REINFORCED PLASTIC

FINISHED FLOOR LINE

GYPSUM WALL BOARD

HEATING/VENTILATING/A/C

HOLLOW STRUCTURAL STEEL

FIRE EXTINGUISHER

FLOOR DRAIN

FOUNDATION

GALVANIZED

HARDWOOD

HOSE BIBB

KITCHEN

LABORATORY

LAMINATE (D)

LAVATORY

LEFT HAND

MANHOLE

MAXIMUM

METAL

MINIMUM

MATERIAL (S)

MILLIMETER (S)

MISCELLANEOUS

MANUFACTURE (ER)

MECHANICAL (-LY)

LINEAR FEET

INSIDE DIAMETER

INSULATE (D), (ION)

INTERIOR INV INVERT

GRAB BAR

FOOTING

GAUGE

AREA - CONDITIONED SPACE NOTE: CONDITIONED SPACE MEASURED FROM EXTERIOR SURFACES OF EXTERIOR FRAMING & HEAD CLEARAINCE ABOVE 48". CONDITIONED 64 SF CONDITIONED BATHROOM SECOND FLOOR LIVING 1661 SF CONDITIONED STAIRNELL 9TT SF CONDITIONED

UNCONDITIONED COVERED SHED FIRST FLOOR

576 SF UNCONDITIONED 1112 SF UNCONDITIONED 156TI SF UNCONDITIONED 3255 SF GRAND TOTAL 507111 SF

TELEPHONE TELEVISION TEMPERED GLAZING THK THICK (NESS) TOILET PAPER DISPENSER

TEG

T.O.

VERT VB

MDM

WO

TYPICAL UNLESS OTHERWISE NOTED VAPOR BARRIER VERIFY IN FIELD VINYL BASE

TONGUE AND GROOVE

TONEL BAR

VINYL COMPOSITION TILE VINYL FABRIC VINYL TILE VINYL WALL COVERING WATER CLOSET WATER RESISTANT

MATER HEATER WATERPROOFING MELDED WIRE FABRIC MEST, MIDTH, MIDE MINDOM MITHOUT WOOD BASE MOOD MORKING POINT

CONCRETE

BATT INSULATION

RIGID INSULATION

METAL

STONE

GRAVEL

PLYWOOD

GYPSUM WALL BOARD

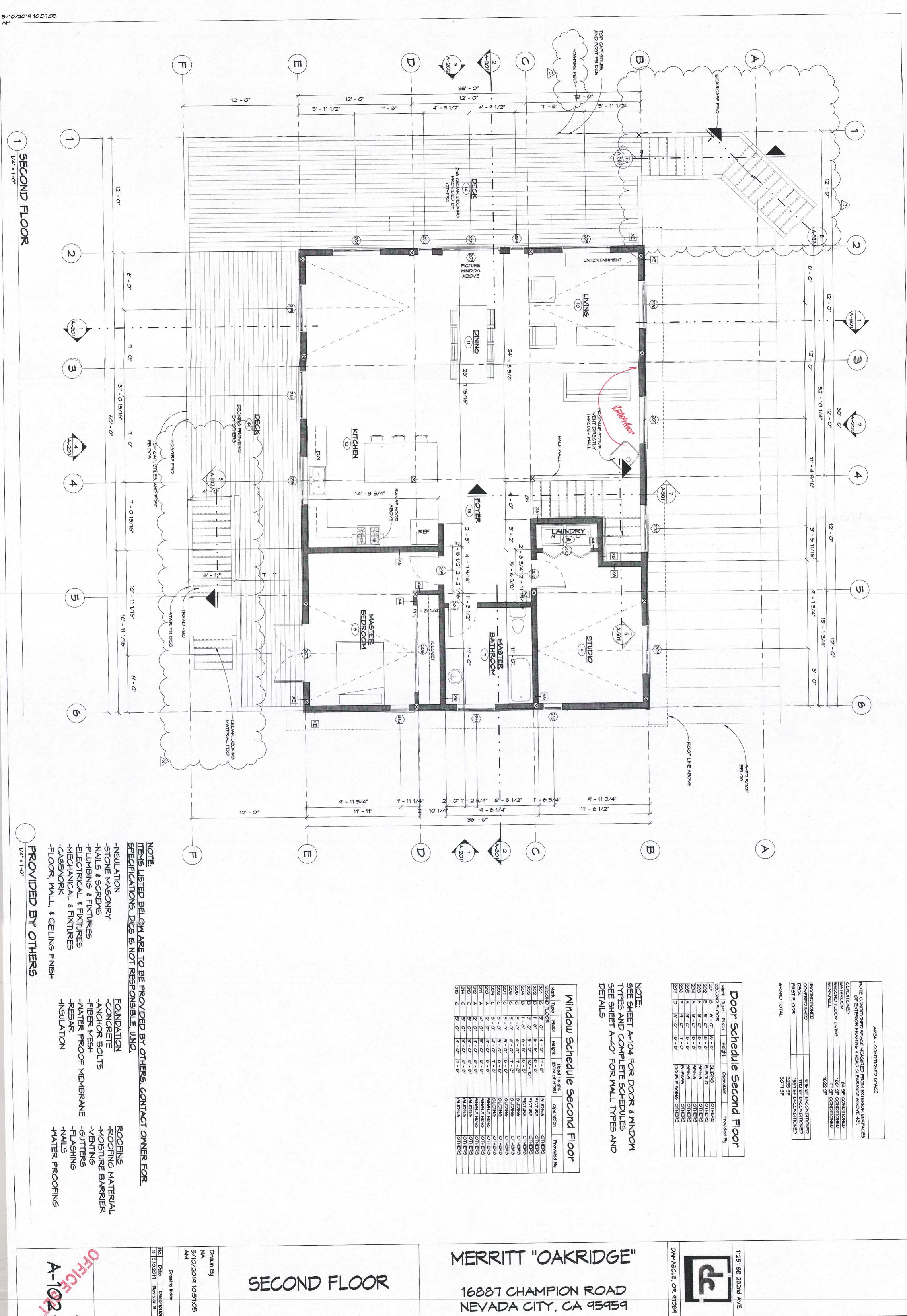
EARTH

A-401 WALL DETAILS

A-402 WALL ASSEMBLY DETAILS A-502 EXTERIOR STAIRS

5-001 STRUCTURAL NOTES & SHEARWALL SCHEDULE 5-101 5-102

5-109 DETAILS T-100 3D FRAMING

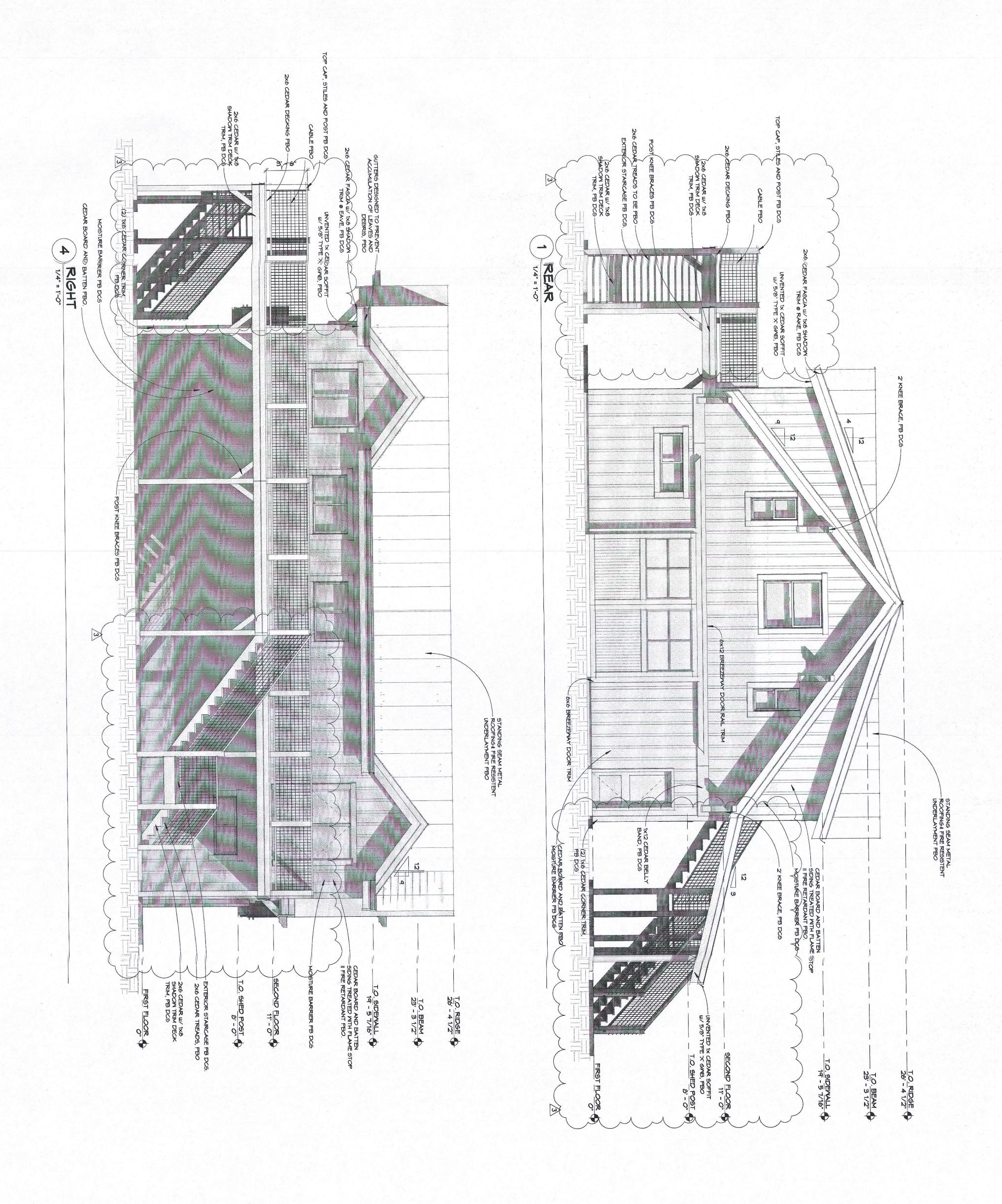



SECOND FLOOR

MERRITT "OAKRIDGE"


16887 CHAMPION ROAD NEVADA CITY, CA 95959








5/10/2019 10:57:18

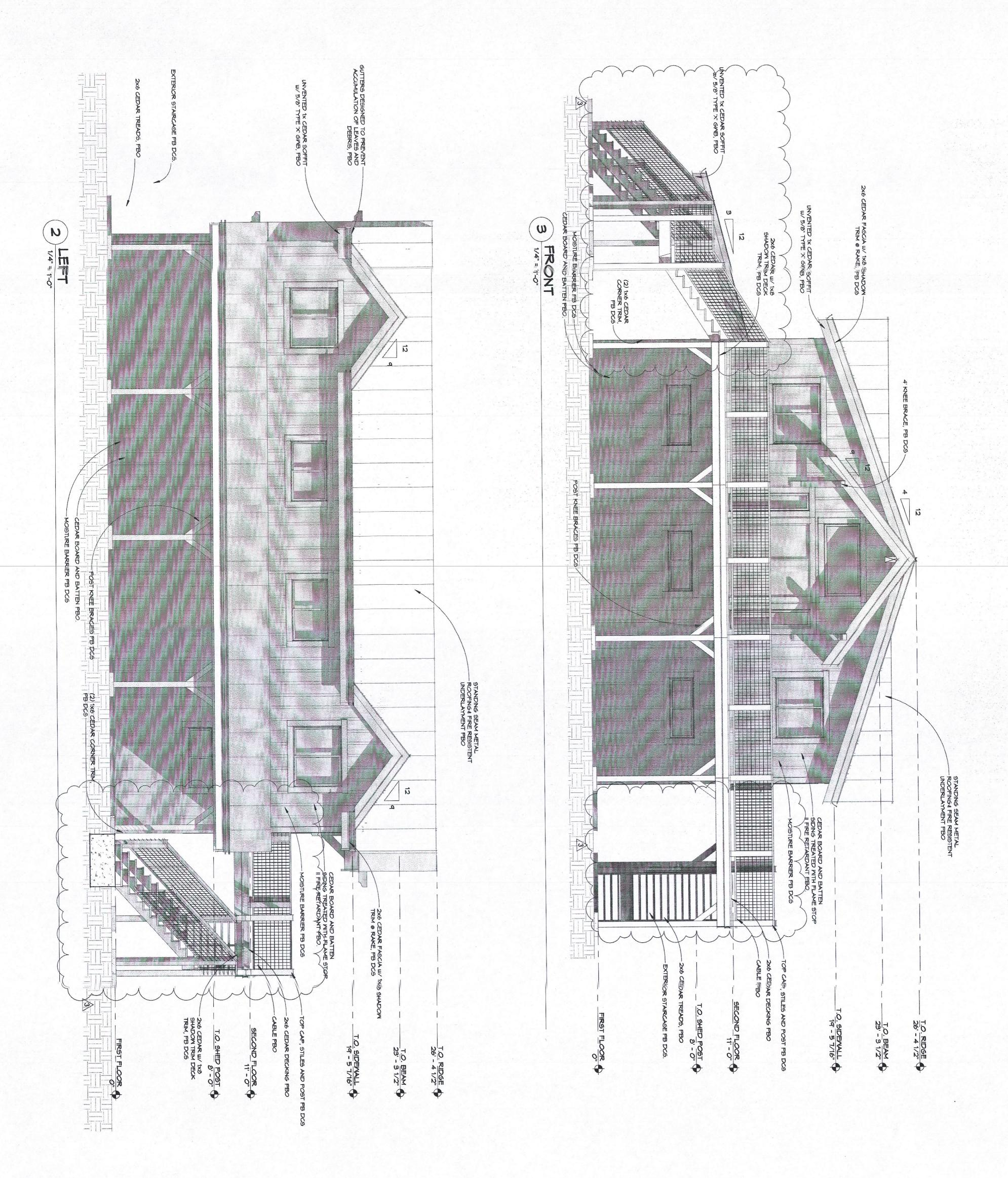



No. Date Description
5.10.2019 Revision 3









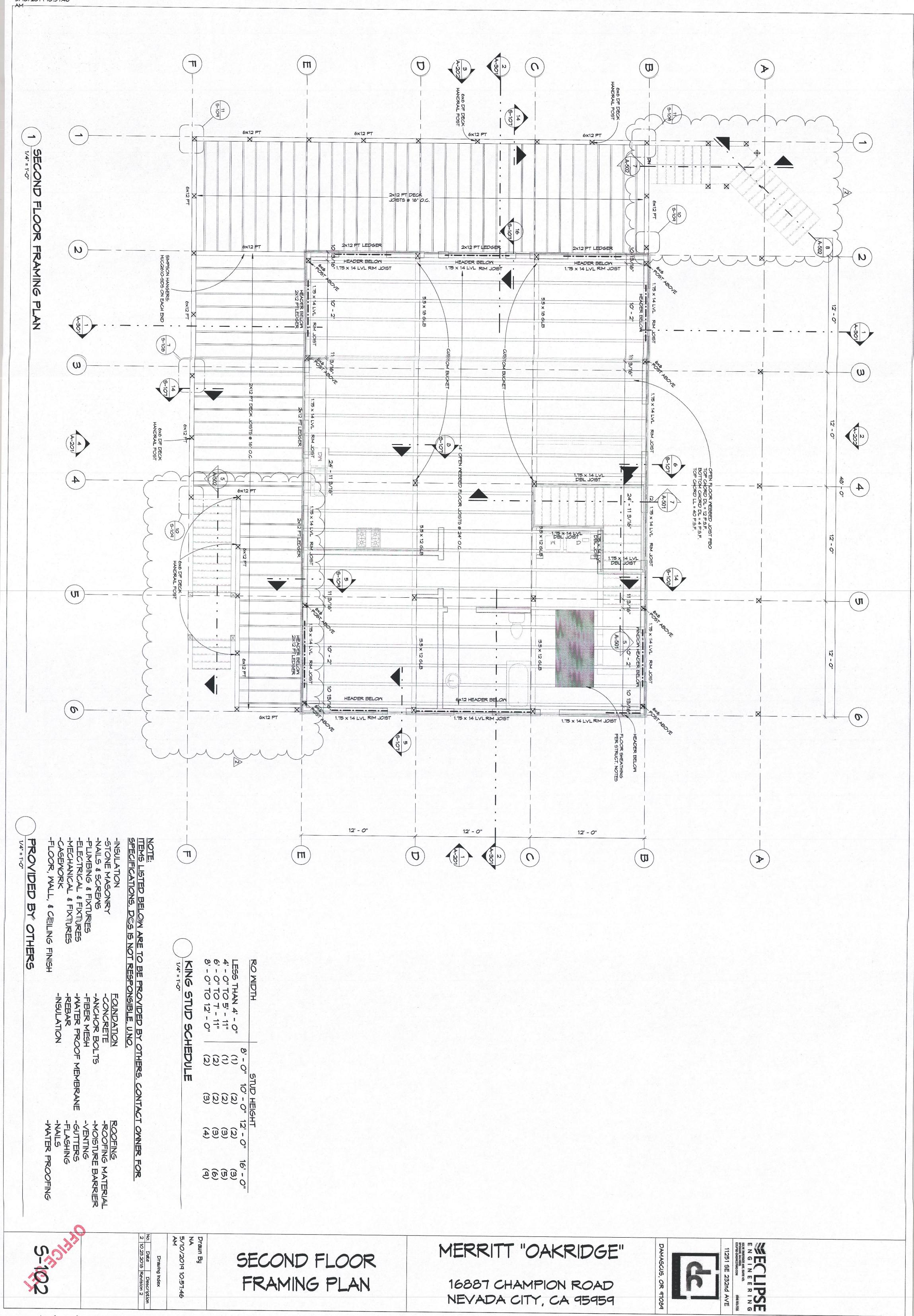


5/10/2019 10:57:26



Drawn By NA 5/10/2019 10:57:26 AM





NEVADA CITY, CA 95959

Attachment 6

